

# Journal of Experimental Agriculture International

Volume 46, Issue 12, Page 603-610, 2024; Article no.JEAI.129001 ISSN: 2457-0591

(Past name: American Journal of Experimental Agriculture, Past ISSN: 2231-0606)

# Empowering Women Through Self-Help Groups: Socio-Economic Insights from Khordha District of Odisha, India

# Indira Priyadarsini Pattnaik a++\*, Isha Anindita Sahoo b# and Santosh Kumar Rout c†

#### Authors' contributions

This work was carried out in collaboration among all authors. All authors read and approved the final manuscript.

#### **Article Information**

DOI: https://doi.org/10.9734/jeai/2024/v46i123167

**Open Peer Review History:** 

This journal follows the Advanced Open Peer Review policy. Identity of the Reviewers, Editor(s) and additional Reviewers, peer review comments, different versions of the manuscript, comments of the editors, etc are available here:

https://www.sdiarticle5.com/review-history/129001

Received: 19/10/2024 Accepted: 24/12/2024 Published: 28/12/2024

Original Research Article

#### **ABSTRACT**

The present study entitled Impact of Women Self-help Group on Socio-economic Development of Farm women in Khordha district of Odisha was undertaken to examine the socio-economic characteristics and contributions of women Self-Help Group (SHG) members in Khordha District, Odisha, and evaluate their role in empowering women through economic independence, social

++ Ph.D. Scholar;

Cite as: Pattnaik, Indira Priyadarsini, Isha Anindita Sahoo, and Santosh Kumar Rout. 2024. "Empowering Women Through Self-Help Groups: Socio-Economic Insights from Khordha District of Odisha, India". Journal of Experimental Agriculture International 46 (12):603-10. https://doi.org/10.9734/jeai/2024/v46i123167.

<sup>#</sup> Senior Research Fellow;

<sup>†</sup> Professor:

<sup>\*</sup>Corresponding author: E-mail: indirapattnaik143@gmail.com;

inclusion, and community development. The study was conducted in the year 2018-2020. Purposive and random sampling techniques were used to select districts, blocks, gram panchayats, and villages. The total sample size for the study was 120. The responses were obtained from each respondent through a pre-tested structured interview schedule that was prepared for the collection of data. The study revealed that majority of the respondents (51.7%) belonged to the middle age group, having caste as general (76.7%) and with qualifications above high school (64.2%). Among the respondents (81.7%) belonged to joint families and a maximum number of respondents (46.7%) had medium family size. Most of the respondents (73.3%) had pucca houses. Based on the study it was concluded that the SHGs in Khordha district have yielded some economic and social impacts in the lives of SHG women beneficiaries. By integrating socio-economic insights with empowerment strategies, the study offers a thorough understanding of the impact and potential of Self-Help Groups (SHGs) in promoting gender equity and fostering sustainable development.

Keywords: Farm women; self-help groups; empowerment; gender equity.

#### 1. INTRODUCTION

In the changing social perspective, the need of the hour is to improve the economic and social status of women folk in rural areas to develop an appropriate strategy for women's empowerment. Self Help Groups (SHGs) are now a well-known concept. It is reported that the SHGs have a role in hastening a country's economic development. Nowadays SHGs are fast emerging as powerful tools of socio-economic development of the poor in both rural and urban areas (Das & Bhusan, 2013; Kaushal & Singh, 2016). Self Help Groups enhance the equality of status of women as participants, decision-makers, and beneficiaries in the democratic, economic, social, and cultural spheres of life (Dhiraj & Pushpa, 2013). The SHGs have inculcated great confidence in the minds of rural women to succeed in their day-today lives (Ritu Jain. et al, 2003). SHGs have become a ladder for the poor to bring them up not only economically but also socially, mentally, and attitudinally (Kondal, 2014). Insights from related work (Kumar et al., 2017) may shed light on the pathways through which SHGs may influence women's access to and use of public entitlement schemes.

Any SHG functions on the principle of the five 'P's: 1. Propagator of voluntarism, 2. Practioner of mutual help, 3. Provider of a timely emergency loan, 4. Promoter of thrift and savings and 5. Purveyor of credit. Furthermore, women's work is mainly reckoned inside the home as unpaid work; even for men, it is socially visible and economically compensated (Williams, 2000). If we put in familial and household tasks, the contribution of women to the household economy is enormous: in India, women undertake over 90 percent of the household and farm activities (Singh, 1989).

One of the primary benefits of participation in the SHG is the opportunity to save regularly, access formal savings institutions, and participate in managing these savings. recommendation of the Hashim Committee, the Government of India, therefore, restructured all the poverty alleviation programs under one "Swarnaiavanti umbrella scheme. Swarojgar Yojana (SGSY)" from April 1999. The focus of the programs, among other things, was on the group approach and organizing the poor into Self-Help Groups. NABARD was a pioneer in conceptualizing and implementing the concept of Self-Help Group through the SHG-Bank linkage programs since 1992 (Meena & Singh., 2013).

SHGs in many parts of the country have achieved success in bringing women to the mainstream of decision-making. What she cannot achieve as an individual can accomplish as a member of the group with a sufficient understanding of her rights, roles, privileges, and responsibilities as a dignified member of society (Meenakshi, 2011). Several factors and strategies have been provided by the SHG that have made a positive contribution to the empowerment of women. As a result, the number of SHGs has been increasing day by day.

Mission Shakti, Odisha is intimately concerned with Women Self-Help Groups (WSHGs). Being launched on 8<sup>th</sup> March 2001, Mission Shakti is moving with full gusto. More than 46 lakh women in the field of 4,35,069 SHGs (Mission Shakti, Odisha, 2019) are striving to attain the goal of holistic empowerment. A conducive environment has been created in the state government, non-government, and a corporate section, joining hands and standing under one umbrella. Mission Shakti has also provided opportunities for self-empowerment by making use of their own acquired scheme.

## 1.1 Importance of the Study

The study emphasizes the role of WSHGs in fostering women's empowerment through economic leadership, independence, decision-making. It also addresses socioeconomic inequalities, promoting gender balance within households and communities. This will help in offering valuable insights to guide policies and initiatives aimed at women's development and gender equality, enabling stakeholders to design programs that effectively address specific socio-economic challenges faced by women.

#### 2. MATERIALS AND METHODS

The research study was conducted Purposively in the Khordha district of Odisha. The study consisted of women members who are involved in Self Help Groups (SHGs). A preliminary survey was carried out and 120 respondents were selected those who cooperate to provide meaningful information as per the requirement of the objective of the study. The districts, blocks, gram panchayats, villages, total number of SHGs, number of SHG members, and respondents were selected based on purposive and random sampling methods.

The number of respondents to be selected for the study is calculated by the formula-

Subtotal of SHG members in the village  $\times$  total no. of sample of the study / A total of SHG members in selected village

Considering Balipatna block and Marthapur village in particular the respondent is selected as per the formula which comes to 212÷1010×120=25.

Survey cum ex-post facto research design was followed for the study. The response was collected from each selected respondent through a pretested interview schedule. The data was collected, processed, an'd analyzed with the help of appropriate statistical tools such as frequency, percentage, mean score, and standard deviation.

# 3. RESULTS AND DISCUSSION

Social research concentrates more on the socioeconomic variables by which the effect of those variables on the dependent variables can be found. As per the importance of the study, thirteen relevant socio-economic variables were finally selected and the findings in this context are presented below.

Table 1. List of Block and gram panchayat enrolled for the study

District	Block	Gram Panchayat	Village	Total no. of SHG	No. of SHG Members	Respondents
	Balipatna	Marthapur	Marthapur	31	212	25
			Padmapur	13	25	3
			Sumudi	11	44	5
	Bhubaneswar	Mendhasala	Giringaput	22	221	26
			Haripur	16	50	6
Khordha			Mendhasala	35	232	28
	Khordha	Godipada	Lahanga	5	42	5
			Kalibati	15	60	7
			Mota	3	20	2
	Bologarh	Maniabandha	Samantrapur	9	33	4
			Ekadalia	12	31	4
			Mangarajpur	7	40	5
			Total	179	1010	120

Table 2. Socio-economic attributes of the members working in Women Self Help Groups. (n=120)

SI. No.	Socio- economic variables	Frequency	Percentage	
1	Age		-	
	Young (Below 30 years)	21	17.5	
	Middle age (31-45 years)	62	51.7	
	Old (Above 45 years)	37	30.8	
2	Caste			
	SC	6	5.0	
	ST	13	10.8	
	SEBC	9	7.5 <b>76.7</b>	
3	General Cualification	92	10.1	
3	Educational Qualification  Illiterate	5	4.1	
	Up to high school	38	31.6	
4	Above high school	77	64.2	
4	Family type	00	40.0	
	Nuclear	22	18.3	
	Joint	98	81.7	
5	Family size	0.5	00.0	
	Small (up to 5 members)	35 50	29.2	
	Medium (5-8 members)	<b>56</b>	46.7	
	Large (above 8 members)	29	24.1	
6	House structure			
	Kuccha	6	5.0	
	Semi-pucca	26	21.7	
_	Pucca	88	73.3	
7	Occupation			
	Wage earner	8	6.7	
	Farming	45	37.5	
	Business	38	31.7	
	Service	29	24.2	
8	Marital status			
	Married	84	70.0	
	Unmarried	30	25.0	
	Widow	6	5.0	
9	Size of land holding			
	Landless	18	15.0	
	Up to 2.5 Ac	50	41.7	
	2.5 to 5 Ac	46	38.3	
	Above 5 Ac	6	5.0	
10	Annual family income			
	Up to 50,000	25	20.8	
	50,001-1,00,000	63	52.5	
	1,00,001 to 1,50,000	26	21.7	
	1,50,001 to 2,00,000	6	5.0	
11	Motivated to join SHG			
	Husband	39	32.5	
	Family members	38	31.7	
	Friends and neighbors	12	10.0	
	Initiated by self	31	25.8	

SI. No.	Socio- economic variables			Frequency		Percentage		
12	Social participation							
	Institution/ Organisation	Frequently		Occasionally		Never		
	-	f	%	f	%	f	%	
	Co-operative society	33	27.5	50	41.7	37	30.8	
	Gram panchayat	57	47.5	35	29.2	28	23.3	
	Social organisation	17	14.2	67	55.8	36	30.0	
	Cultural organization	9	7.5	58	48.3	53	44.2	
	Educational organisation	0	0	50	41.7	70	58.3	
13	Cosmopoliteness							
	Institution/ Organisation	Frequently		Occasionally		Never		
		f	%	f	%	f	%	
	Post office	44	36.7	51	42.5	25	20.8	
	Credit institution	10	8.3	25	20.8	85	70.8	
	Health centre	61	50.8	42	35.0	17	14.2	
	Block headquarters	0	0	50	41.7	70	58.3	
	Nearest city/ town	35	29.2	46	38.3	39	32.5	

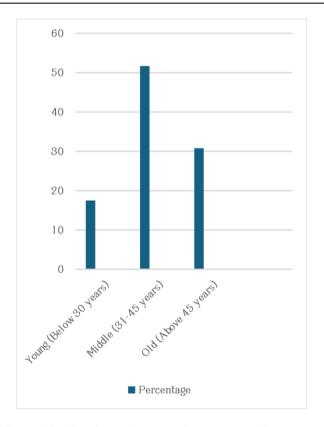


Fig. 1. Distribution of respondents according to age

Analysing the socioeconomic background facilitates the identification of key characteristics and demographics of individuals participating in Self-Help Groups (SHGs). It also helps evaluate how being part of Self-Help Groups (SHGs) has improved members' financial situation, social empowerment, and overall well-being.

The analysis reveals that a higher percentage of the sample that is 51.7 percent belongs to the middle age group (31-45 years) belonging to the general caste (76.7%). This may be because of the dominance of the general category of the respondents in the study area.

Education in the form of acquired qualification is one of the important variables for the developmental process. It is observed that 64.2 percent of the respondents have having educational status of above high school.

Through the process of further focused group discussion, it has been ascertained that among these 64.2 percent of respondents majority were graduates.

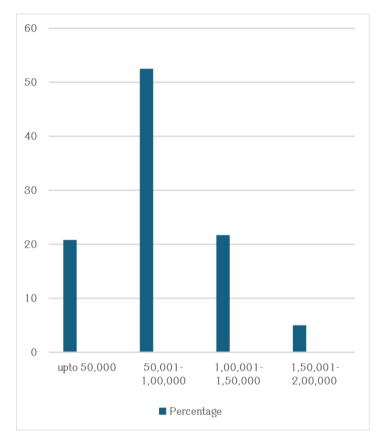


Fig. 2. Distribution of respondents according to annual income

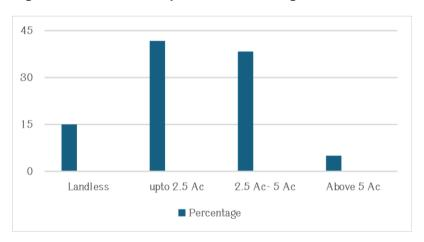


Fig. 3. Distribution of respondents according to size of land holding

The findings revealed that the majority of the respondents (81.7%) belonged to the joint family system in the study area adhering to their traditional family values and having a medium family size (46.7%).

House is the symbol of status in the society. It was observed from the study that the majority (73.3%) of the respondents lived in pucca houses. It may be because of the intervention of the Government in providing pucca houses.

Occupational status refers to the classification of an individual's work or employment, encompassing the type, nature, and level of engagement in their professional or economic activities. The study revealed that among four important family occupations, the members from the business category and farming category possessed almost equal percentages with 31.7 percent and 37.5 percent respectively.

Marriage is a culturally recognized union between two people that establishes rights and obligations between them. The findings concluded that most of the respondents were married (25%) as they are more empowered as compared to unmarried and widows and most of them belonged to the middle age group of 31-45 years.

The size of the holding is an important indicator that determines the richness and progressiveness of the respondents. There were 15 percent of the respondents came under landless groups, 41.7 percent of the respondents had up to 2.5 Ac of land, and 38.3 percent of the respondents had 2.5-5 Ac of land holding. Only 5 percent of the people possessed more than 5 Ac of land.

The study revealed that 52.5 percent of the respondents had annual income of 50,001-1,00,000. The study indicates that family members with higher annual incomes rarely involve themselves in WSHG activities.

Motivational factor plays a greater role for an individual regarding her involvement in any group activities. It was revealed from the study that respondents were motivated by three important factors such as motivation by their husbands (32.5%), family members (31.7%), and self-initiation (25.8%). Motivation by friends and neighbors played a non-significant role in becoming a member of WSHG as indicated by the respondents. Barriers such as entrenched cultural norms, limited self-confidence, and the

lack of accessible role models hinder women from taking proactive initiatives.

Social participation is a very important aspect of which individual characters sianifies involvement of an individual in various educational, social, political, religious, cultural, and institutional activities. It was observed that the respondents get involved in cooperative society occasionally (41.7%) followed by social organization (55.8%) and cultural organization respectively. In terms social (48.3%) of participation, it was revealed that respondents get involved frequently (47.5%) in panchayat and never (58.3%) gram in educational organizations. Normally the individuals with higher levels of participation are more advanced, empowered, and resourceful.

Cosmopolites determine an individual's outward orientation in achieving the level of empowerment. From the study, it was revealed that the respondents move occasionally to the post office (42.5%) and nearest city/ town (38.3%) followed by frequent movement to health centers (50.8%). There was no movement toward credit institutions (70.8%) and block headquarters (58.3%) respectively. This is a considerable sign of their good outside contact and dynamism to broaden their horizon.

#### 4. CONCLUSION

The study highlights that most respondents in WSHG activities are middle-aged (31–45 years) from the general caste, with 64.2% having an education above high school, including many graduates. Traditional joint family structures dominate (81.7%), with most living in pucca houses (73.3%) due to government interventions. Occupationally, 37.5% are engaged in farming and 31.7% in business, with small or medium landholdings being common. Annual incomes mostly range from ₹50,000–₹1,00,000, with higher-income groups less involved in WSHG activities.

Motivational factors include support from husbands (32.5%), family (31.7%), and self-initiative (25.8%). Social participation is active in gram panchayats and cooperative societies but limited in educational organizations. Mobility is occasional to towns and health centers, with minimal interaction with credit institutions and block headquarters. The findings highlight the socio-economic diversity and motivational drivers for WSHG participation, calling for focused

strategies to boost inclusion and empowerment. Community sensitization campaigns and support systems to ease domestic responsibilities can encourage more women to join and actively engage in SHGs. Recent studies suggest that SHGs offer women opportunities to enhance their economic status by providing access to credit, savings, and income-generating activities.

### **DISCLAIMER (ARTIFICIAL INTELLIGENCE)**

Author(s) hereby declare that NO generative Al technologies such as Large Language Models (ChatGPT, COPILOT, etc) and text-to-image generators have been used during writing or editing of this manuscript.

#### **ACKNOWLEDGEMENT**

I would like to sincerely express my profound gratitude and extend my heartfelt thanks to Dr. Santosh Kumar Rout, Professor at Department of Agricultural Extension and Communication, SOA University, for his valuable guidance as my primary research guide. I would like to express my gratitude to my parents, seniors, juniors and batchmates for their unwavering support and assistance during my research endeavours. Their contributions have been instrumental in ensuring the successful completion of my research work.

#### **COMPETING INTERESTS**

Authors have declared that no competing interests exist.

#### **REFERENCES**

Das, R. N., & Bhusan, S. (2013). A Study on the Role of Women Self Help Groups in Empowerment and Capacity Building of

- farm women. Journal Of Extension Education, 18(1), 165.
- Dhiraj J and Pushpa N., (2013). SHG Helping Empower Rural Women- A Study, International Journal of Social Science and Interdisciplinary Research, 2(7): 126-135
- Jain, R., Kushawaha, R. K., & Srivastava, A. K. (2003). Socio-economic impact through self-help groups. *YOJANA-DELHI*, *47*(7), 11-13.
- Kaushal, S. K., & Singh, Y. K. (2016). Socioeconomic correlates of women empowerment. *Indian Res J Extension Education*, 10(2), 81-84.
- Kondal, K. (2014). Women empowerment through self-help groups in Andhra Pradesh, India. *International Research Journal of Social Sciences*, *3*(1), 13-16.
- Kumar, N., Scott, S., Menon, P., Kannan, S., Cunningham, K., Tyagi, P., Wable, G., Raghunathan, K., & Quisumbing, A. R. (2017). Pathways from women's group-based programs to nutrition change in South Asia: a conceptual framework and literature review. Global Food Security.
- Meena, M., & Singh, K. M. (2013). Impact of selfhelp groups on attitudes of members. *Indian Journal of Agricultural Sciences*, 83(9).
- Meenakshi V., (2011). Participation and Empowerment of Rural Women in Self-Help Groups-An Analysis, M.Sc. (Ag) Thesis, Tamil Nadu Agricultural University, Coimbatore.
- Singh, R. G. (1989). Women and development. Social Development: Processes and Consequences. Jaipur: Rawat Publications, 237-248.
- Williams, D. R. (2000). Consequences of selfemployment for women and men in the United States. *Labour Economics*, 7(5), 665-687.

**Disclaimer/Publisher's Note:** The statements, opinions and data contained in all publications are solely those of the individual author(s) and contributor(s) and not of the publisher and/or the editor(s). This publisher and/or the editor(s) disclaim responsibility for any injury to people or property resulting from any ideas, methods, instructions or products referred to in the content.

© Copyright (2024): Author(s). The licensee is the journal publisher. This is an Open Access article distributed under the terms of the Creative Commons Attribution License (http://creativecommons.org/licenses/by/4.0), which permits unrestricted use, distribution, and reproduction in any medium, provided the original work is properly cited.

Peer-review history:

The peer review history for this paper can be accessed here: https://www.sdiarticle5.com/review-history/129001